

UL 746B

UL 746B

UL 746B

UL 746B

Delrin® 100AF

ACFTAL RESIN

Common features of Delrin® acetal resins include mechanical and physical properties such as high mechanical strength and rigidity, excellent fatigue and impact resistance, as well as resistance to moisture, gasoline, lubricants, solvents, and many other neutral chemicals. Delrin® acetal resins also have excellent dimensional stability and good electrical insulating characteristics. They are naturally resilient, self-lubricating, and available in a variety of colors and speciality grades.

Delrin® acetal resin typically is used in demanding applications in the automotive, domestic appliances, sports, industrial engineering, electronics, and consumer goods industries.

Delrin® 100AF is a high viscosity acetal homopolymer containing 20% PTFE fibers. It is designed for applications requiring low wear and/or low friction against steel, itself, or other plastics.

Due to the color of the PTFE fibers, the natural color of this material is brown.

Product information

Resin Identification Part Marking Code	POM-SF20 >POM-SF20<		ISO 1043 ISO 11469
Rheological properties			
Melt mass-flow rate	0.9	g/10min	ISO 1133
Melt mass-flow rate, Temperature	190	°C	ISO 1133
Melt mass-flow rate, Load	2.16	kg	ISO 1133
Molding shrinkage, parallel	2.1	%	ISO 294-4, 2577
Molding shrinkage, normal	1.5	%	ISO 294-4, 2577
Typical mechanical properties			
Tensile Modulus	2700	MPa	ISO 527-1/-2
Stress at break	53	MPa	ISO 527-1/-2
Strain at break	15	%	ISO 527-1/-2
Flexural Modulus	2500	MPa	ISO 178
Charpy impact strength, 73°F		kJ/m²	ISO 179/1eU
Charpy notched impact strength, 73°F		kJ/m²	ISO 179/1eA
Izod notched impact strength, 73°F	5	kJ/m²	ISO 180/1A
Poisson's ratio	0.38	-	
Thermal properties			
Melting temperature, 18°F/min	178	°C	ISO 11357-1/-3
Temp. of deflection under load, 260 psi	87	_	ISO 75-1/-2
Coeff. of linear therm. expansion, parallel	_	E-6/K	ISO 11359-1/-2
Coeff. of linear therm. expansion, normal		E-6/K	ISO 11359-1/-2

Revised: 2021-12-13 Page: 1 of 10

105 °C

105 °C

85 °C

85 °C

RTI, electrical, 60mil

RTI, electrical, 120mil

RTI, impact, 60mil

RTI, impact, 120mil



ACETAL RESIN

RTI, strength, 60mil	90 °C	UL 746B
RTI, strength, 120mil	90 °C	UL 746B

Flammability

Burning Behav. at 60mil nom. thickn.	HB class	IEC 60695-11-10
Thickness tested	1.5 mm	IEC 60695-11-10
UL recognition	yes -	UL 94
Burning Behav. at thickness h	HB class	IEC 60695-11-10
Thickness tested	3 mm	IEC 60695-11-10
UL recognition	yes -	UL 94
FMVSS Class	В -	ISO 3795 (FMVSS 302)
Burning rate, Thickness 1 mm	<80 mm/min	ISO 3795 (FMVSS 302)

Other properties

Density 15-	10 k	g/n	1 ³ ISO	1183
-------------	------	-----	--------------------	------

Injection

Drying Recommended	yes	
Drying Temperature	80	°C
Drying Time, Dehumidified Dryer	2 - 4	h
Processing Moisture Content	≤0.2	%
Melt Temperature Optimum	215	°C
Min. melt temperature	210	°C
Max. melt temperature	220	°C
Max. screw tangential speed	0.2	m/s
Mold Temperature Optimum	90	°C
Min. mold temperature	80	°C
Max. mold temperature	100	°C
Hold pressure range	90 - 110	MPa
Hold pressure time	8	s/mm
Annealing time, optional	30	min/mm
Annealing temperature	160	°C

Extrusion

Drying Temperature	75 - 85 °C
Drying Time, Dehumidified Dryer	2-4 h
Processing Moisture Content	≤0.2 %
Melt Temperature Optimum	200 °C
Melt Temperature Range	195 - 205 °C

Revised: 2021-12-13 Page: 2 of 10



ACETAL RESIN

Characteristics

Additives Release agent

Additional Information

Injection molding

Drying is recommended, but not necessary for newly opened packaging stored in a dry location.

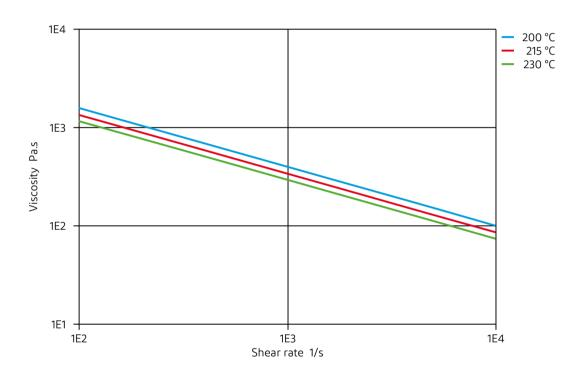
Follow the drying guidelines above in the following cases:

- · If moisture is above the Processing Moisture Content recommendation,
- When a resin container is damaged,
- \cdot When the material is not properly stored in a dry place at room temperature, or
- · When packaging stays open for a significant time.

Revised: 2021-12-13 Page: 3 of 10



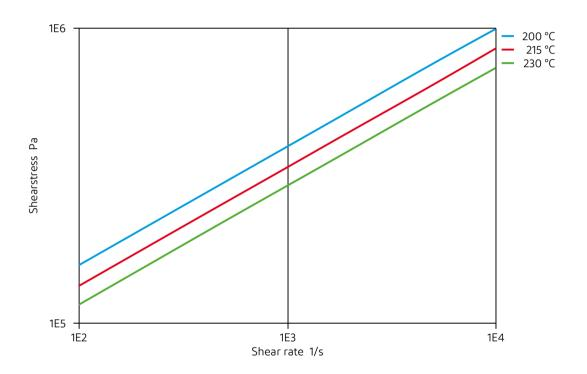
Viscosity-shear rate



Revised: 2021-12-13 Page: 4 of 10



Shearstress-shear rate

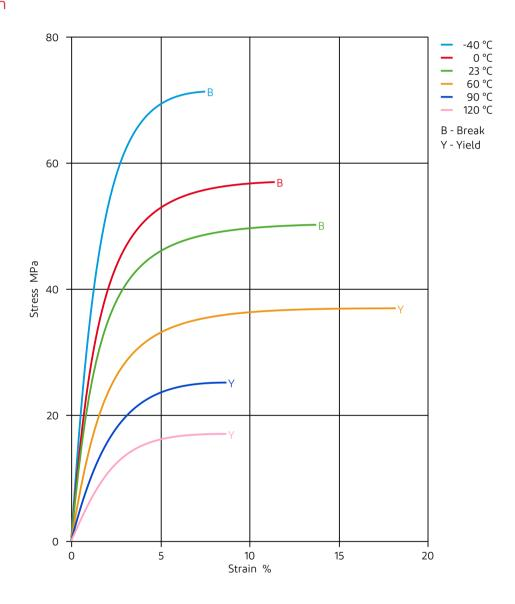


Revised: 2021-12-13 Page: 5 of 10



ACETAL RESIN

Stress-strain

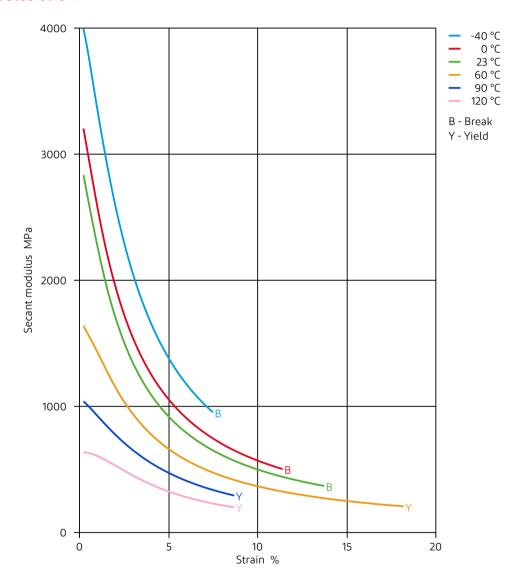


Revised: 2021-12-13 Page: 6 of 10



ACETAL RESIN

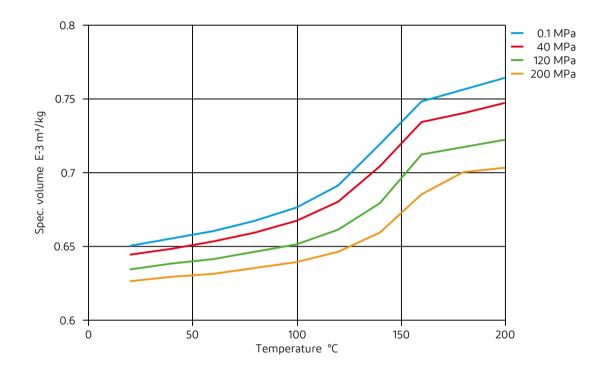
Secant modulus-strain



Revised: 2021-12-13 Page: 7 of 10



Specific volume-temperature (pvT)



Revised: 2021-12-13 Page: 8 of 10



ACFTAL RESIN

Chemical Media Resistance

Acids

- ✓ Acetic Acid (5% by mass), 23°C
- X Citric Acid solution (10% by mass), 23°C
- X Lactic Acid (10% by mass), 23°C
- X Hydrochloric Acid (36% by mass), 23°C
- X Nitric Acid (40% by mass), 23°C
- X Sulfuric Acid (38% by mass), 23°C
- X Sulfuric Acid (5% by mass), 23°C
- X Chromic Acid solution (40% by mass), 23°C

Bases

- X Sodium Hydroxide solution (35% by mass), 23°C
- X Sodium Hydroxide solution (1% by mass), 23°C
- X Ammonium Hydroxide solution (10% by mass), 23°C

Alcohols

- ✓ Isopropyl alcohol, 23°C
- ✓ Methanol. 23°C
- ✓ Ethanol, 23°C

Hydrocarbons

- ✓ n-Hexane, 23°C
- ✓ Toluene, 23°C
- ✓ iso-Octane, 23°C

Ketones

✓ Acetone, 23°C

Ethers

✓ Diethyl ether, 23°C

Mineral oils

- ✓ SAE 10W40 multigrade motor oil, 23°C
- **X** SAE 10W40 multigrade motor oil, 130°C
- X SAE 80/90 hypoid-gear oil, 130°C
- ✓ Insulating Oil, 23°C

Standard Fuels

- ✓ ISO 1817 Liquid 1 E5, 60°C
- ✓ ISO 1817 Liquid 2 M15E4, 60°C
- ✓ ISO 1817 Liquid 3 M3E7, 60°C
- ✓ ISO 1817 Liquid 4 M15, 60°C
- ✓ Standard fuel without alcohol (pref. ISO 1817 Liquid C), 23°C
- ✓ Standard fuel with alcohol (pref. ISO 1817 Liquid 4), 23°C
- ✓ Diesel fuel (pref. ISO 1817 Liquid F), 23°C
- ➤ Diesel fuel (pref. ISO 1817 Liquid F), 90°C
- X Diesel fuel (pref. ISO 1817 Liquid F), >90°C

Revised: 2021-12-13 Page: 9 of 10



ACFTAL RESIN

Salt solutions

- ✓ Sodium Chloride solution (10% by mass), 23°C
- X Sodium Hypochlorite solution (10% by mass), 23°C
- ✓ Sodium Carbonate solution (20% by mass), 23°C
- X Sodium Carbonate solution (2% by mass), 23°C
- X Zinc Chloride solution (50% by mass), 23°C

Other

- ✓ Ethyl Acetate, 23°C
- X Hvdrogen peroxide, 23°C
- X DOT No. 4 Brake fluid, 130°C
- **★** Ethylene Glycol (50% by mass) in water, 108°C
- ✓ 1% nonylphenoxy-polyethyleneoxy ethanol in water, 23°C
- ✓ 50% Oleic acid + 50% Olive Oil, 23°C
- ✓ Water, 23°C
- X Water, 90°C
- X Phenol solution (5% by mass), 23°C

Symbols used:

✓ possibly resistant

Defined as: Supplier has sufficient indication that contact with chemical can be potentially accepted under the intended use conditions and expected service life. Criteria for assessment have to be indicated (e.g. surface aspect, volume change, property change).

x not recommended - see explanation

Defined as: Not recommended for general use. However, short-term exposure under certain restricted conditions could be acceptable (e.g. fast cleaning with thorough rinsing, spills, wiping, vapor exposure).

Revised: 2021-12-13 Page: 10 of 10

dupont.com

The information set forth herein is furnished free of charge, is based on technical data that DuPont believes to be reliable, and represents typical values that fall within the normal range of properties. This information relates only to the specific material designated and may not be valid for such material used in combination with other materials or in other processes. It is intended for use by persons having technical skill, at their own discretion and risk. This information should not be used to establish specification limits nor used alone as the basis of design. Handling precaution information is given with the understanding that those using it will satisfy themselves that their particular conditions of use present no health or safety hazards and comply with applicable law. Since conditions of product use and disposal are outside our control, we make no warranties, express or implied, and assume no liability in connection with any use of this information. As with any product, evaluation under end-use conditions prior to specification is essential. Nothing herein is to be taken as a license to operate or a recommendation to infringe on patents.

CAUTION: Do not use DuPont materials in medical applications involving implantation in the human body or contact with internal body fluids or tissues unless the material has been provided from DuPont under a written contract or other acknowledgement that is consistent with the DuPont policy regarding medical applications and expressly acknowledges the contemplated use. For further information, please contact your DuPont representative.

DuPont's sole warranty is that our products will meet our standard sales specifications in effect at the time of shipment. Your exclusive remedy for breach of such warranty is limited to refund of purchase price or replacement of any product shown to be other than as warranted. TO THE FULLEST EXTENT PERMITTED BY APPLICABLE LAW, DUPONT SPECIFICALLY DISCLAIMS ANY OTHER EXPRESS OR IMPLIED WARRANTY OF FITNESS FOR A PARTICULAR PURPOSE, MERCHANTABILITY, OR NON-INFRINGEMENT. DUPONT DISCLAIMS LIABILITY FOR ANY SPECIAL, INCIDENTAL, OR CONSEQUENTIAL DAMAGES.